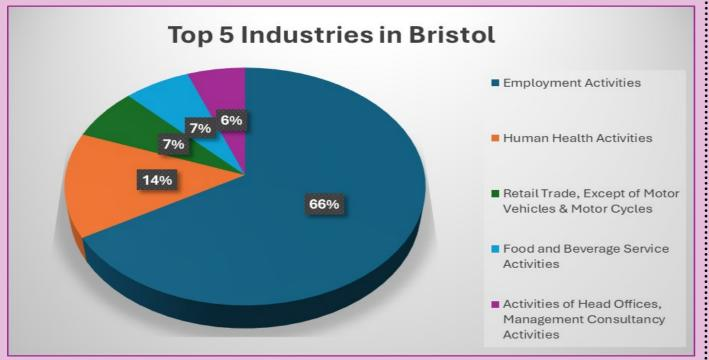
## **Bristol Labour Market Information**

# Hampshire Council

#### Top 5 industries by employee numbers



#### Most advertised jobs in Bristol (Jul-Dec 2023):

**Programmers and Software Development Professionals** 

**Project Support Officers Customer Services Occupations** 

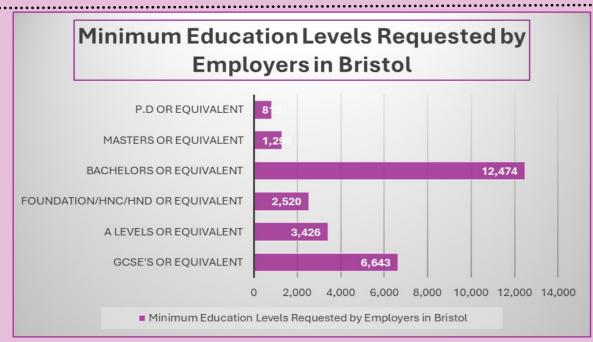
**Cleaners and Domestics** Other Administrative Occupations

Solicitors and Lawyers Sales Related Occupations

**IT Business Analysts, Architects and System Designers** 

**Managers & Directors in Retail and Wholesales** 

**HR & Industrial Relations Officers** 



#### **Employees living in Bristol & their commute**





38.0 % Work from home



**8.0** % Travel >10km

# Most requested skills on job adverts for Bristol



27%
Communication



19% Management



14% Customer Service



10% Sales



9%
Detail Orientated

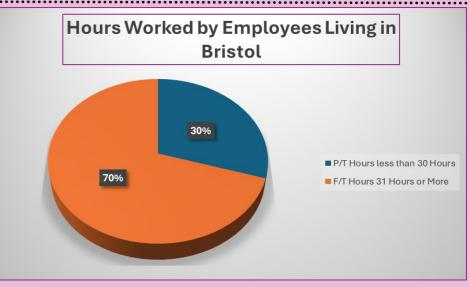
### Average hourly wage in Bristol

(full time workers, excluding overtime)



4.4%

Above the GB average



Sources: Census 2021, Lightcast and NOMIS, (last update: Jan 2024)