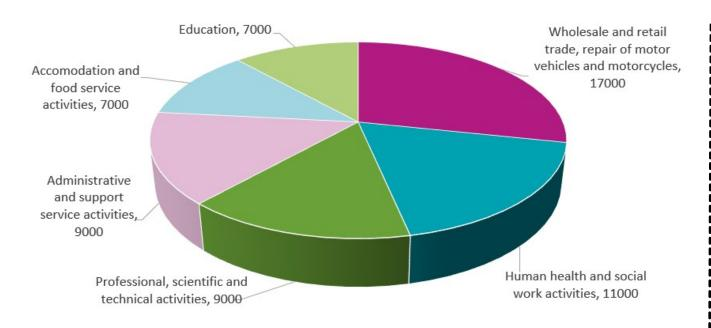
Winchester: the local labour market



Hampshire Futures

Top 6 industries in Winchester, by employee numbers



Most advertised jobs in Winchester (Apr 23—Mar 24)

Office/administrative assistant

Chef

Janitor/cleaner

Registered nurse

Preschool/childcare teacher

Customer service representative

Home health aide

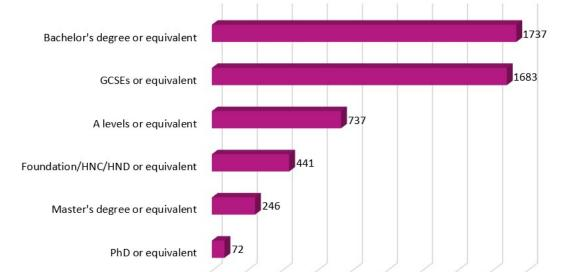
Software developer/engineer

Maid/housekeeping staff

Mechanical engineer

Project manager

Most common minimum education levels requested by employers in Winchester



Most requested skills on job adverts for Winchester



23% communication



15% management



13% customer service



7% detail orientated



7% sales

Average hourly wage in Winchester (full time workers, excluding overtime)



+15% of the GB average

Employees in Winchester & their commute



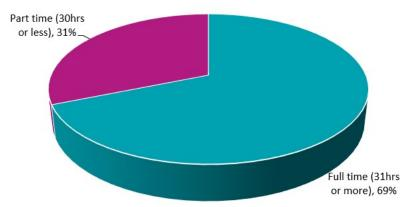
23.4%

travel <10km

43.3% work from home

21.3% travel >10km

Hours worked by employees living in Winchester



Sources: Census 2021, Lightcast and NOMIS, (last update: May 2024)