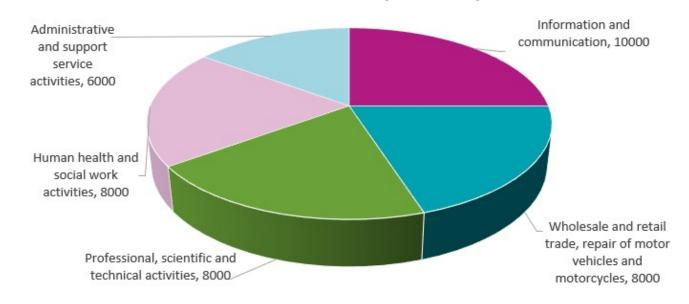
Rushmoor: the local labour market



Top 5 industries in Rushmoor, by employee numbers



Most advertised jobs in Rushmoor (Apr 23—Mar 24)

Software developer/engineer

Customer service representative

Office/administrative assistant

Labourer/warehouse

Computer systems engineer/architect

Automotive service technician/mechanic

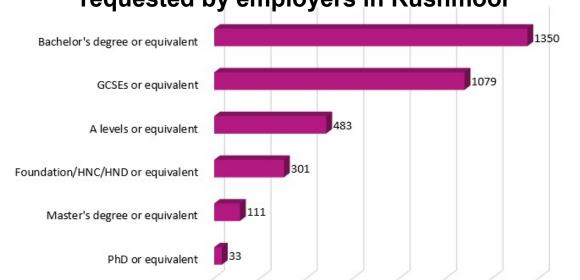
Sales representative

Janitor/cleaner

Mechanical engineer

Lawyer

Most common minimum education levels requested by employers in Rushmoor



Most requested skills on job adverts for Rushmoor



31% communication



19% customer service



19% management



12% detail orientated



12% sales

Average hourly wage in Rushmoor (full time workers, excluding overtime)



+2% of the GB average

Employees in Rushmoor & their commute



36.9%

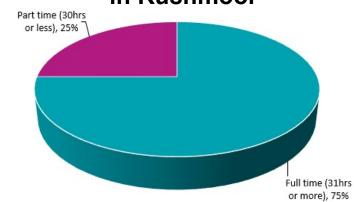
travel <10km

28.9% work from home



19.6% travel >10km

Hours worked by employees living in Rushmoor



Sources: Census 2021, Lightcast and NOMIS, (last update: May 2024)